

SMART HART OIL FILLED MELT PRESSURE TRANSMITTERS - HWE SERIES

CURRENT OUTPUT AND PERFORMANCE LEVEL 'c' 4...20mA Output



The HWE series of Gefran are pressure transmitters with HART communication protocol for using in high temperature environment.

The main characteristic of this series is the capability to read temperature of the media up to 315°C.

The constructive principle is based on the hydraulic trasmission of the pressure.

The fluid-filled system assures the temperature stability. The physical measure is transformed in a electrical measure by means of strain-gauge technology.

MAIN FEATURES

- Pressure ranges from: 0-17 to 0-1000 bar / 0-250 to 0-15000 psi
- Accuracy: $< \pm 0.25\%$ FSO (H); $< \pm 0.5\%$ FSO (M)
- · Fluid-filled system for temperature stability
- Oil filling meets FDA requirements CFR 178.3620 and CFR 172.878
- Oil filling volume: HWE0 (30mm³); HWE1, HWE2, HWE3 (40mm³)
- 1/2-20UNF, M18x1.5 standard threads; other types available on request
- · Autozero function on board / external option
- 17-7 PH corrugated diaphragm with GTP+ coating

GTP+ (advanced protection)
Coating with high resistance against corrosion, abrasion and high temperature

AUTOZERO FUNCTION

All signal variations in absence of pressure can be eliminated by using the Autozero function.

This function is activated by closing a magnetic contact located on the transmitter housing.

The procedure is permitted only with pressure at zero. This function can be activited via HART as well.

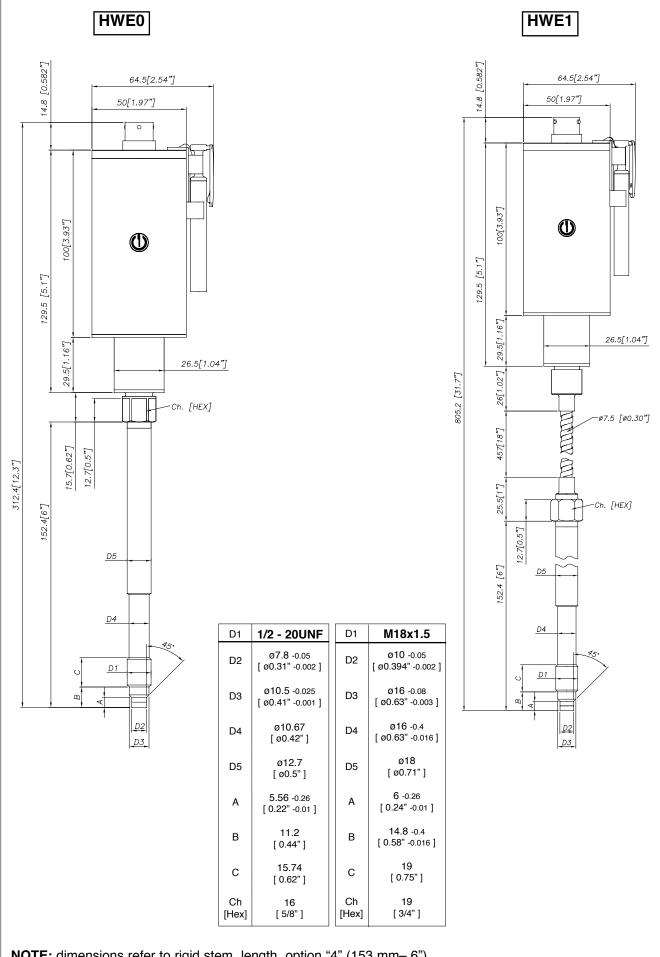
TECHNICAL SPECIFICATIONS

Accuracy (1)	H <±0.25%FSO (1001000 bar) M <±0.5%FSO (171000 bar)
Resolution	16 bit
Measurement range	017 to 01000bar 0250 to 015000psi
Rangeability	3:1
Maximum overpressure (without degrading performances)	2 x FS 1.5 x FS above 500bar/7500psi
Measurement principle	Extensimetric
Power supply	1330Vdc
Maximum current absorption	23mA (40mA with relay optional)
Output signal Full Scale (FSO)	20mA
Zero balance (tollerance ± 0.25% FSO)	4mA
Calibration signal	80% FSO
Power supply polarity reverse protection	YES
Compensated temperature range housing	0+85°C
Operating temperature range housing	-30+85°C
Storage temperature range housing	-40+125°C
Thermal drift in compensated range: Zero / Calibration / Sensibility	< 0.02% FSO/°C
Diaphragm maximum temperature	315°C / 600°F
Zero drift due to change in process temperature (zero)	< 0.04 bar/°C
Standard material in contact with process medium	Diaphragm: • 17-7 PH corrugated diaphragm with GTP+ coating Stem: • 17-4 PH
Thermocouple (model HWE2)	STD: type "J" (isolated junction)
Protection degree (with 6-pole female connector)	IP65
FOO Full seeks subset in	

FSO = Full scale output :

(1) BFSL method (Best Fit Straight Line): includes combined effects of Non-Linearity, Hysteresis and Repeatability

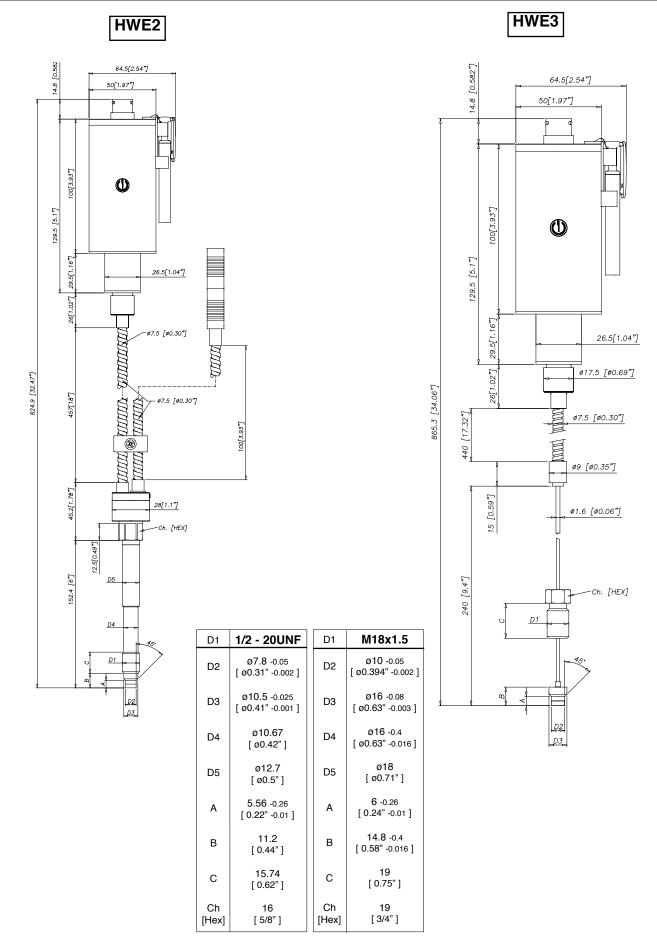
MECHANICAL DIMENSIONS



NOTE: dimensions refer to rigid stem length option "4" (153 mm-6")

WARNING: For installation use a maximum tightening torque of 56 Nm (500 in-lb)

MECHANICAL DIMENSIONS



NOTE: dimensions refer to rigid stem length option "4" (153 mm-6")

WARNING: For installation use a maximum tightening torque of 56 Nm (500 in-lb)

SELF DIAGNOSTICS (ONLY FOR PL'C' VERSIONS)

Below the conditions detected by the sensor self-diagnostics:

- · Cut cable / device non connected / broken power supply, output ≤ 3.6mA
- · Pin detachment output ≤ 3.6mA
- · Broken primary element ≥21mA
- · Pressure above 200% of the span, output ≥21mA
- · Voltage monitor in case of overvoltage/undervoltage/voltage variation in the electronics, output ≤ 3.6mA (*)
- · Program sequence error, output ≤ 3.6mA (*)
- · Overtemperature on the electronics, output ≤ 3.6mA (*)
- · Error on the primary element output or on the first amplification stage, output ≥ 21mA

(*) In such conditions the Alarm Type can be programmed via HART at ≥ 21 mA.

OPTIONAL RELAY OUTPUT FOR EXCESS PRESSURE PROTECTION

Safety relay characteristics:

- Activation threshold to be defined in the order code

Rated carry current: 1ARated voltage: 24Vdc ± 20%

· Switch accuracy: 2 x sensor accuracy

· Hysteresis: 2% FSO

SUPPLY	OUTPUT	RELAY STATUS
OFF	-	OPEN
ON	< X%fs	CLOSED
ON	> X%fs	OPEN
ON	Output ≤ 3.6mA	OPEN
ON	Output ≥ 21mA	OPEN

NAMUR COMPLIANCE (ONLY FOR PL'C' VERSIONS)

The sensors are tested according to Namur NE21 recommendations. The same compatibility is valid for the NE43 Namur recommendation with the following sensor behaviour in case of breakdown:

- · Cut cable: breakdown information as the signal is ≤ 3.6mA
- · Device not connected: breakdown information as the signal is ≤ 3.6mA
- Broken power-supply: breakdown information as the signal is ≤ 3.6mA or in case of performance problems:
- · Broken primary element ≥21mA
- · Pressure above 200% of the span, output ≥21mA
- · Others \leq 3.6mA(*)

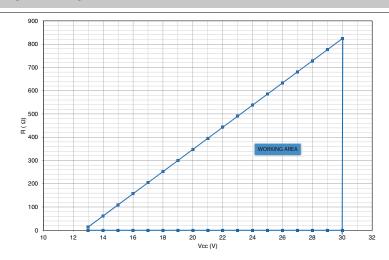
(*) In such a condition the Alarm Type can be programmed via HART at ≥ 21 mA.

Note: in all the remaining situations, the output signal is always included between 3.8 and 20.5mA.



Recommendation: the error level set by the customer (e.g. maximum pressure value) has to be inside the nominal range.

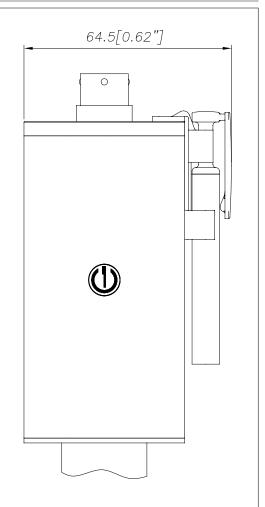
LOAD DIAGRAM



The diagram shows the optimum ratio between load and power supply for transmitters with 4...20mA output.

For correct function, use a combination of load resistance and voltage that falls within the two lines in the graph above.

AUTOZERO FUNCTION



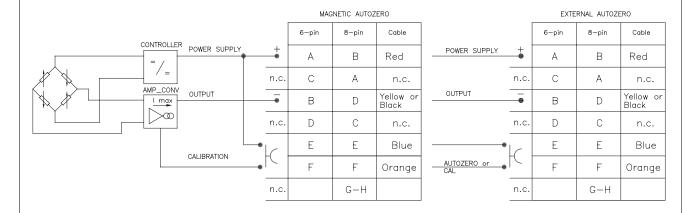
The Autozero function is activated through a magnetic contact (external magnet supplied with the sensor).

The Autozero function can be activated through HART command as well.

See the manual for a complete Autozero function explanation.

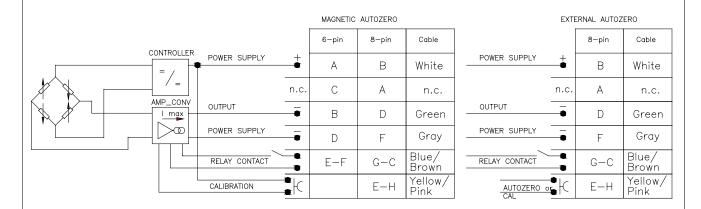
ELECTRICAL CONNECTIONS

CURRENT OUTPUT



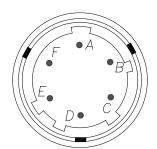
The cable shield is tied to both sides, i.e. to the sensor connector and to the controller

RELAY OUTPUT

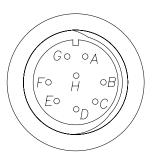


The cable shield is tied to both sides, i.e. to the sensor connector and to the controller

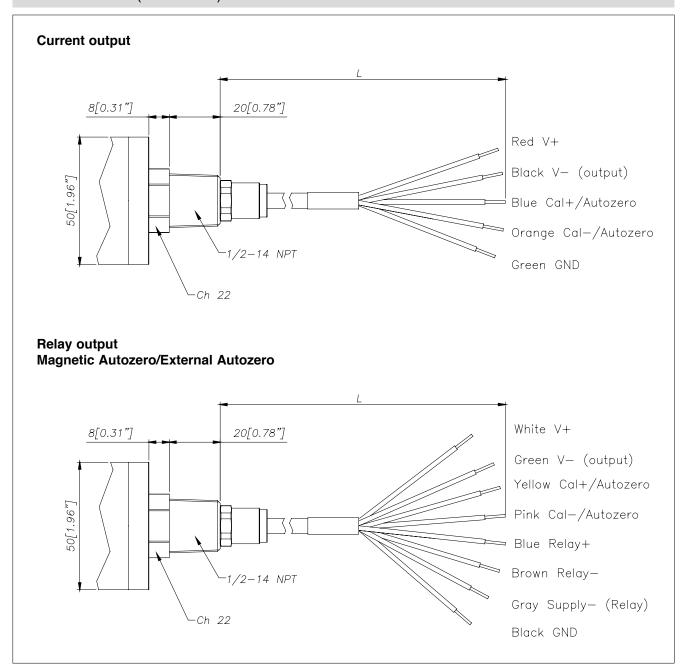
6 pin Connector VPT07RA10-6PT2 (PT02A-10-6P)



8 pin Connector (PC02E-12-8P) Bendix



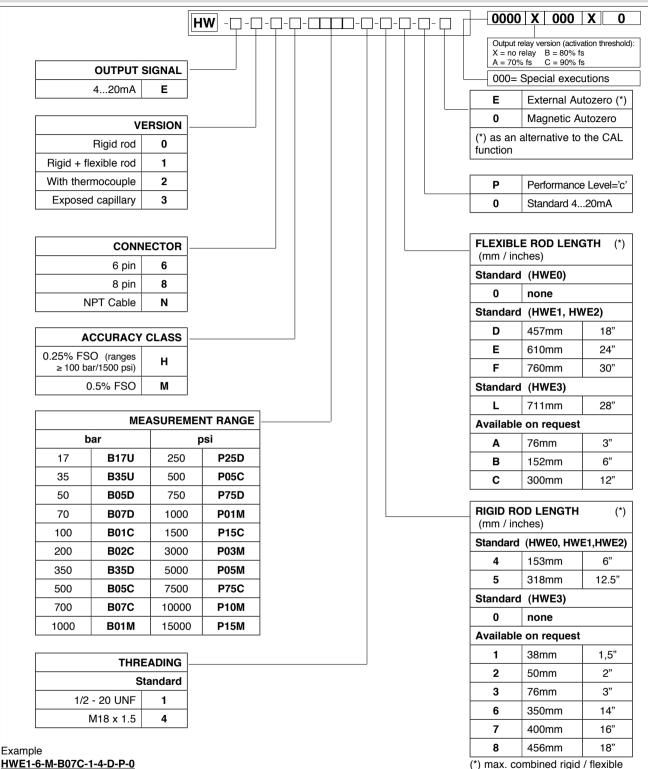
CABLE OUTPUT (1/2 14-NPT) L = 1 m



ACCESSORIES

Connectors 6-pin female connector (IP65 protection degree) 8-pin female connector	CON300 CON307	Cable color code	
		Conn.	Wire
Extension cables		A-2	Red
6-pin connector with 8m (25ft) cable	C08WLS C15WLS C25WLS C30WLS	B-4	Black
6-pin connector with 15m (50ft) cable 6-pin connector with 25m (75ft) cable		C-1	White
6-pin connector with 30m (100ft) cable		D-6	Green
Accessories			
Mounting bracket	SF18	E-7	Blue
Dummy plug for 1/2-20UNF	SC12	F-3	Orange
Dummy plug for M18x1.5	SC18	5	Grey
Drill kit for 1/2-20UNF	KF12	8	Pink
Drill kit for M18x1.5	KF18	0	1 IIIK
Cleaning kit for 1/2-20UNF	CT12		
Cleaning kit for M18x1.5	CT18		
Fixing pen clip	PKIT1032		
Autozero pen	PKIT378		
Thermocouple for HWE2 model			
Type "J" (153mm - 6" rigid rod)	TTER 601		

ORDER CODE



HWE1-6-M-B07C-1-4-D-P-0

Melt pressure transmitter, 4...20mA output with HART protocol, 6-pin connector, 1/2-20 UNF threading, 700 bar pressure range, 0.5% accuracy, 153 mm (6") rigid rod, 457 mm (18") flexible rod; Performance Level='c'

Sensors are manufactured in compliance with:

- EMC compatibility directive
- RoHS directive
- Machinery directive

Electrical installation requirements and conformity certificate are available on our web site: www.gefran.com

GEFRAN spa reserves the right to make, any kind of design or functional, modification, at any moment without prior notice

stem length is 914mm - 36'