

SMART HART OIL FILLED MELT PRESSURE TRANSMITTERS FOR APPLICATIONS IN POTENTIALLY EXPLOSIVE ATMOSPHERES HWX SERIES - CURRENT OUTPUT AND PERFORMANCE LEVEL 'c'

4...20mA Output



MAIN FEATURES

- Pressure ranges from: 0-17 to 0-1000 bar / 0-250 to 0-15000 psi
- Accuracy: < ±0.25% FSO (H); < ±0.5% FSO (M)
- · Fluid-filled system for temperature stability
- · Oil filling volume: HWX0 (30mm³); HWX1, HWX2, HWX3 (40mm³)
- 1/2-20UNF, M18x1.5 standard threads; other types available on request
- · Autozero function on board / external option
- 17-7 PH corrugated diaphragm with GTP+ coating
- HWX0 The rigid rod configuration provides fast and easy installation.
- HWX1 The flexible rod configuration is suitable for applications demanding greater thermal isolation and where installation would otherwise be difficult.
- HWX2 This configuration lets you measure process pressure and temperature at the same point with a single installation.
- HWX3 The configuration with exposed tip is ideal for applications in limited space.

Main intrinsic safety characteristics

Transmitter designed and produced in compliance with Directive 2014/34/EU ATEX and according to European standards. Protection mode: group II, category 1G, 1D

GAS protection mode: Ex ia IIC T6, T5, T4 Ga (Ambient Temp.: -20°C...+60°C / +75°C / +85°C)

DUST protection mode: Ex ia IIIC T85°C, T100°C, T135°C Da IP65 (Ambient Temp.: -20°C...+60°C / +75°C / +85°C)

Maximum voltage	30 V
Maximum current	100 mA
Maximum power	0,75 W
Maximum inductance (*)	17 μH
Maximum capacity (*)	10 nF
(*) includes inductance levels and capaci (typical L 1microH/m and typical C 100pF	•
	江门市利润

The HWX series of Gefran are pressure transmitters with HART communication protocol for using in high temperature environment with explosive atmosphere presence.

The main characteristic of this series is the capability to read temperature of the media up to 315°C.

The constructive principle is based on the hydraulic trasmission of the pressure.

The fluid-filled system assures the temperature stability. The physical measure is transformed in a electrical measure by means of strain-gauge technology.

TECHNICAL SPECIFICATIONS

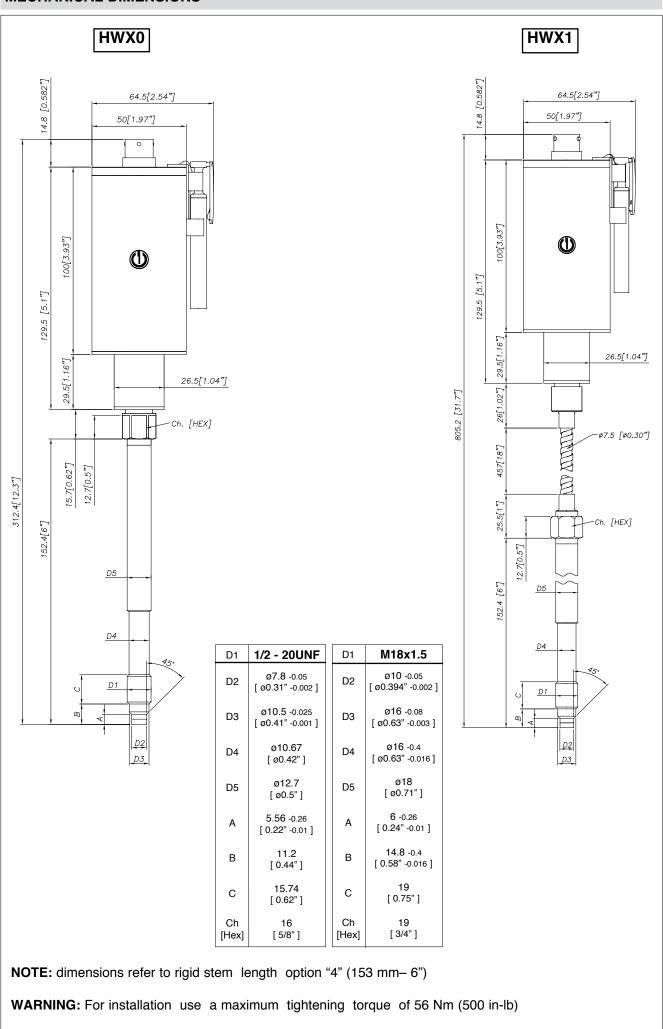
Accuracy (1)	H <±0.25%FSO (1001000 bar) M <±0.5%FSO (171000 bar)	
Resolution	16 bit	
Measurement range	017 to 01000bar 0250 to 015000psi	
Rangeability	3:1	
Maximum overpressure (without degrading performances)	2 x FS 1.5 x FS above 500bar/7500psi	
Measurement principle	Extensimetric	
Power supply	1330Vdc	
Maximum current absorption	23mA	
Output signal Full Scale (FSO)	20mA	
Zero balance (tollerance ± 0.25% FSO)	4mA	
Calibration signal	80% FSO	
Power supply polarity reverse protection	YES	
Compensated temperature range housing	0+85°C	
Operating temperature range housing	-30+85°C	
Storage temperature range housing	-40+125°C	
Thermal drift in compensated range: Zero / Calibration / Sensibility	< 0.02% FSO/°C	
Diaphragm maximum temperature	315°C / 600°F	
Zero drift due to change in process temperature (zero)	< 0.04 bar/°C	
Standard material in contact with process medium	Diaphragm: • 17-7 PH corrugated diaphragm with GTP+ coating Stem: • 17-4 PH	
Thermocouple (model HWX2)	STD: type "J" (isolated junction)	
Protection degree (with 6-pole female connector)	IP65	
FSO = Full scale output (1) BFSL method (Best Fit Straight Line): in Hysteresis and Repeatability	cludes combined effects of Non-Linearity,	

The Melt pressure transmitters must be connected to other equipment (galvanic isolation barriers) with individual ATEX certification such as [Ex ia Ga] IIC. The thermocouple circuit must be powered by means of galvanic isolation barriers with a maximum of 30V.

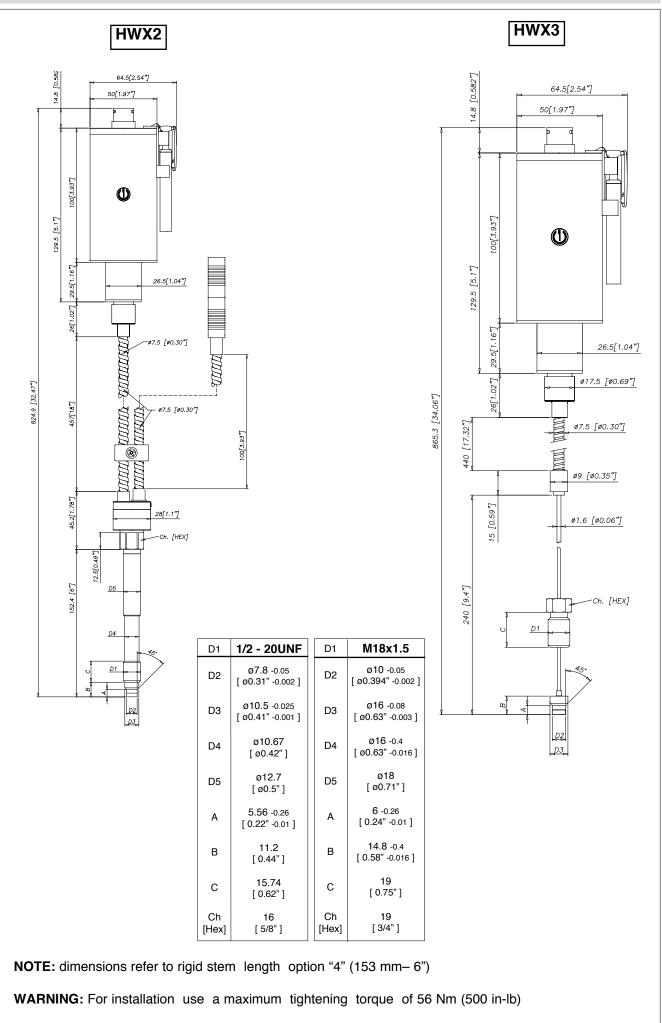
EC-Type Examination Certificate number: DNV 13 ATEX 3894 德电子有限公司 东省江门市五邑碧桂园翠山聆水二街68号 邮编:(zip)529000

http://www.leadersensors.com E-mail:leader@leadersensors.com

MECHANICAL DIMENSIONS



MECHANICAL DIMENSIONS



SELF DIAGNOSTICS (ONLY FOR PL'C' VERSIONS)

Below the conditions detected by the sensor self-diagnostics:

- \cdot Cut cable / device non connected / broken power supply, output \leq 3.6mA
- \cdot Pin detachment output \leq 3.6mA
- · Broken primary element ≥21mA
- · Pressure above 200% of the span, output \geq 21mA
- \cdot Voltage monitor in case of overvoltage/undervoltage/voltage variation in the electronics, output \leq 3.6mA (*)
- · Program sequence error, output \leq 3.6mA (*)
- · Overtemperature on the electronics, output \leq 3.6mA (*)
- · Error on the primary element output or on the first amplification stage, output ≥ 21 mA

(*) In such conditions the Alarm Type can be programmed via HART at ≥ 21 mA.

NAMUR COMPLIANCE (ONLY FOR PL'C' VERSIONS)

The sensors are tested according to Namur NE21 recommendations. The same compatibility is valid for the NE43 Namur recommendation with the following sensor behaviour in case of breakdown:

- \cdot Cut cable: breakdown information as the signal is \leq 3.6mA
- \cdot Device not connected: breakdown information as the signal is \leq 3.6mA
- · Broken power-supply: breakdown information as the signal is \leq 3.6mA
- or in case of performance problems:
- · Broken primary element ≥ 21 mA
- · Pressure above 200% of the span, output ≥21mA
- \cdot Others \leq 3.6mA(*)

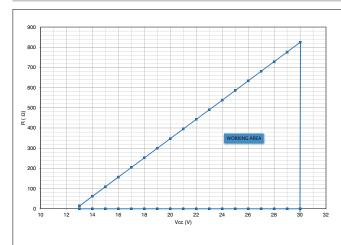
(*) In such a condition the Alarm Type can be programmed via HART at ≥ 21 mA. Note: in all the remaining situations, the output signal is always included between 3.8 and 20.5mA.



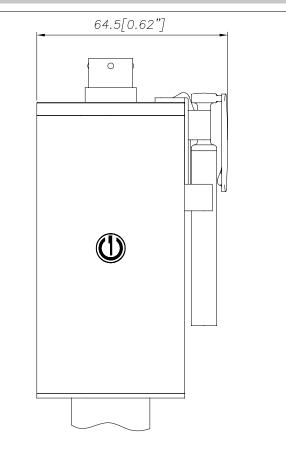
Recommendation: the error level set by the customer (e.g. maximum pressure value) has to be inside the nominal range.

LOAD DIAGRAM

AUTOZERO FUNCTION



The diagram shows the optimum ratio between load and power supply for transmitters with 4...20mA output. For correct function, use a combination of load resistance and voltage that falls within the two lines in the graph above.

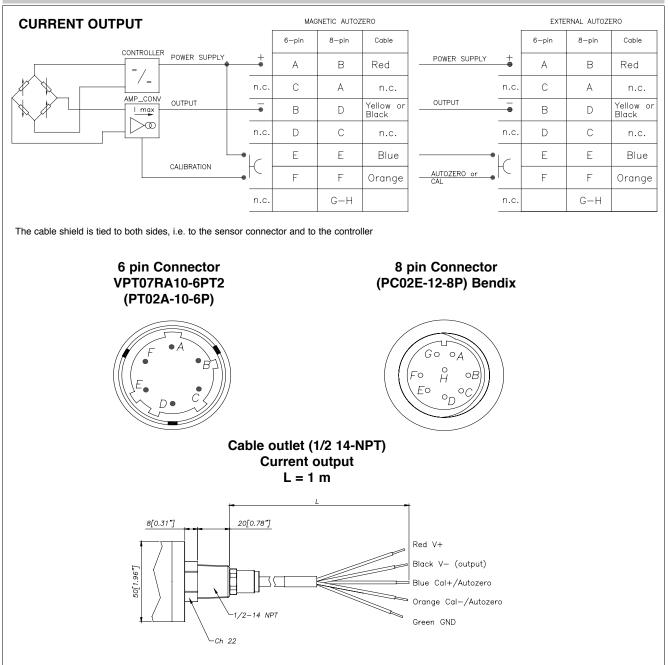


The Autozero function is activated through a magnetic contact (external magnet supplied with the sensor).

The Autozero function can be activated through HART command as well.

See the manual for a complete Autozero function explanation.

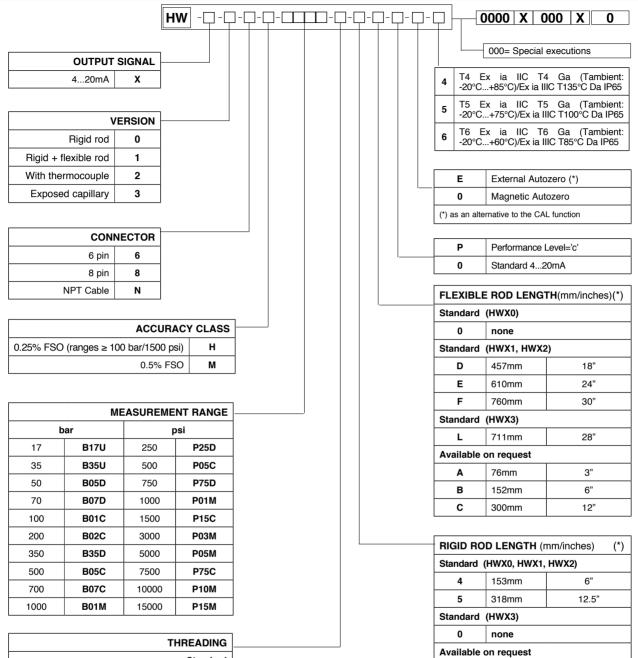
ELECTRICAL CONNECTIONS



ACCESSORIES

-pin female connector (IP65 protection degree) CON300 -pin female connector CON307		Cable color code	
Accessories		Conn.	Wire
Mounting bracket	SF18	A-2	Red
Dummy plug for 1/2-20UNF	SC12	B-4	Black
Dummy plug for M18x1.5	SC18	C-1	White
Drill kit for 1/2-20UNF Drill kit for M18x1.5	KF12 KF18		
Cleaning kit for 1/2-20UNF	CT12	D-6	Green
Cleaning kit for M18x1.5	CT18	E-7	Blue
Fixing pen clip	PKIT1032	F-3	Orange
Autozero pen	PKIT378	5	Grey
Extension cables		8	Pink
6-pin connector with 3mt Atex cable	PCAV221		I
6-pin connector with 4mt Atex cable	PCAV104		
6-pin connector with 5mt Atex cable	PCAV105		
6-pin connector with 10mt Atex cable	PCAV106		
Thermocouples for model HWX2			
Type "J" (for rigid rod 153mm - 6")	TTER 601		

ORDER CODE



tandard	Sta
1	1/2 - 20 UNF
4	M18 x 1.5

Example

HWX1-6-M-B07C-1-4-D-0-0-4

Melt pressure transmitter, 4...20mA output with HART protocol, 6-pin connector, 0.5% accuracy, 700 bar pressure range, 1/2-20 UNF threading, 153 mm (6") rigid rod, 457 mm (18") flexible rod, T4 temperature class (-20°C...+85°C).

Sensors are manufactured in compliance with:

- EMC compatibility directive
- RoHS directive
- ATEX directive
- machinery directive

Electrical installation requirements and conformity certificate are available on our web site: www.gefran.com

GEFRAN spa reserves the right to make any kind of design or functional modification at any moment without prior notice.

1

2

3

6

7

8

38mm

50mm

76mm

350mm

400mm

456mm

length is 914mm - 36

(*) max. combined rigid / flexible stem

1,5"

2"

3"

14"

16"

18"