

ENTRY LEVEL tilt sensor with MEMS technology.

Space-saving solution, high performances, easy installation.

High IP protection level, resistance to shock and vibration, and high electromagnetic compatibility make this product suitable for many mobile hydraulics applications.

Developed to ensure a robust and high-performance solution for applications such as agricultural machines, construction machines, material handling equipments.

TECHNICAL DATA

Measurement range

 $\pm10^\circ\pm15^\circ\pm20^\circ\pm30^\circ\pm45^\circ\pm60^\circ\pm85^\circ$ (single axis Z for analogue output-dual axis XY) 360° ($\pm180^\circ$) single axis Z only

Supply voltage

+5Vdc (only for 0.5..4.5Vdc output); +10...+36Vdc (see output signal for right supply voltage)

Output signal

0.5...4.5V RATIOMETRIC (supply +5Vdc); 0.5...4.5V; 0...10V; 4...20mA; CANopen

Electrical connections

AMP Superseal 6P 282108-1; cable output - PUR sheath conductors 22 AWG Ø 4.4 (single) - Ø 5.5 (redundant); cable output + M12 5 pin male overprinted connector

Resolution

 $0.05^{\circ}\ (\pm10^{\circ}\ to\ \pm20^{\circ});\ 0.05^{\circ}\ (\pm30^{\circ});\ 0.1^{\circ}\ (\pm45^{\circ});\ 0.1^{\circ}\ (\pm60^{\circ});\ 0.1^{\circ}\ (\pm85^{\circ});\ 0.1^{\circ}\ (\pm180^{\circ})\ analog\ output;\ 0.05^{\circ}\ CANopen\ output$

Linearity

< ± 0,5% FS (±10° to ±60°; ±180°); < ± 0.5% FS (±85°)

Working and coefficient temperature

-40°C ... +85°C thermal drift < 0.01°/°C in the range (T=-10°C..+60°C)

Vibrations

20g tra 10 Hz ... 2000 Hz IEC 60068-2-6

Shock

Impulsive on 3 axes; 50g 11 ms IEC 60068-2-27

Electromagnetic compatibility

2014/30/EU Electromagnetic Compatibility (EMC)

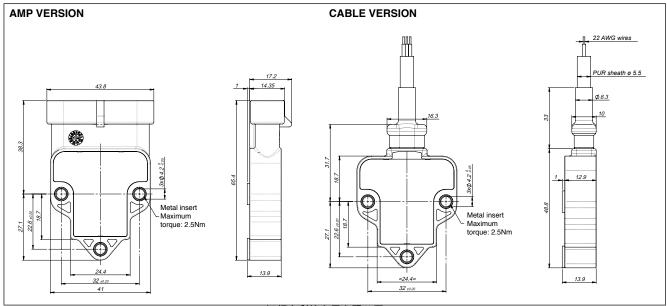
IP protection level

IP67 - IPX9K with female mating connector mounted AMP282090-1 (GIB-A version); IP68 (GIB-F cable-PUR sheath version); IP67 (GIB-F cable+M12 connector version)

Housing material

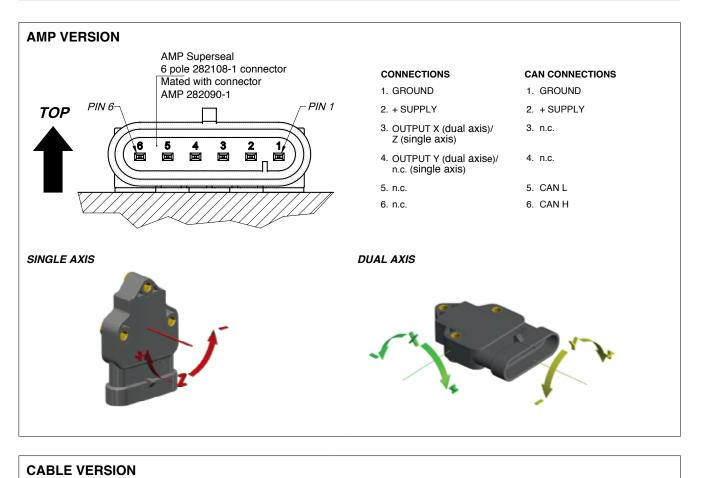
PBT

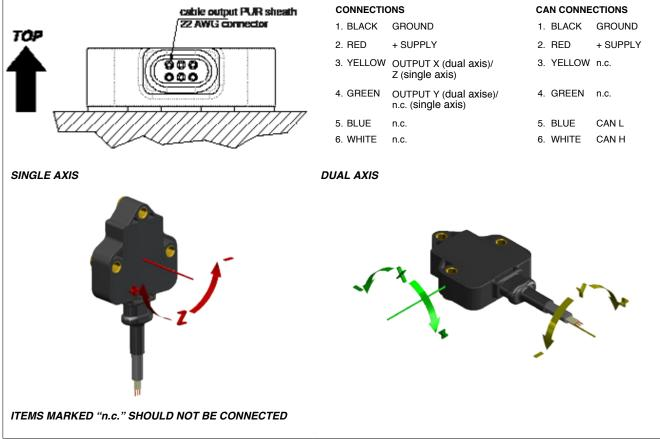
MECHANICAL DIMENSIONS

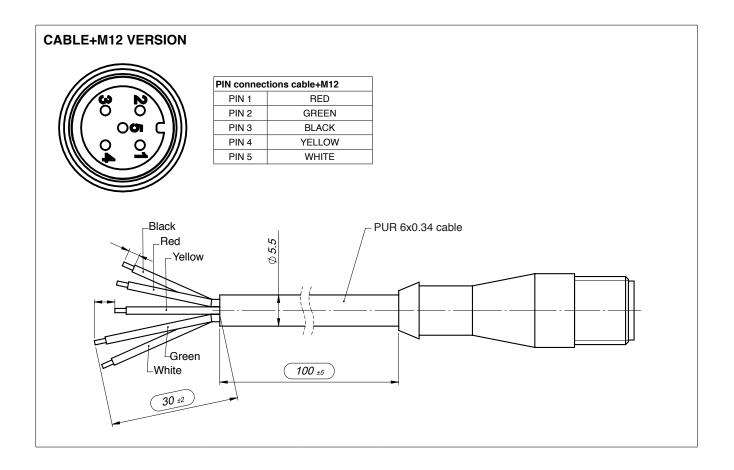


江门市利德电子有限公司 广东省江门市五邑碧桂园翠山聆水二街68号 邮编:(zip)529000 电话:+ 86 750 3289680 3289698 传真:+ 86 750 3289699 http://www.leadersensors.com E-mail:leader@leadersensors.com

ELECTRICAL CONNECTIONS







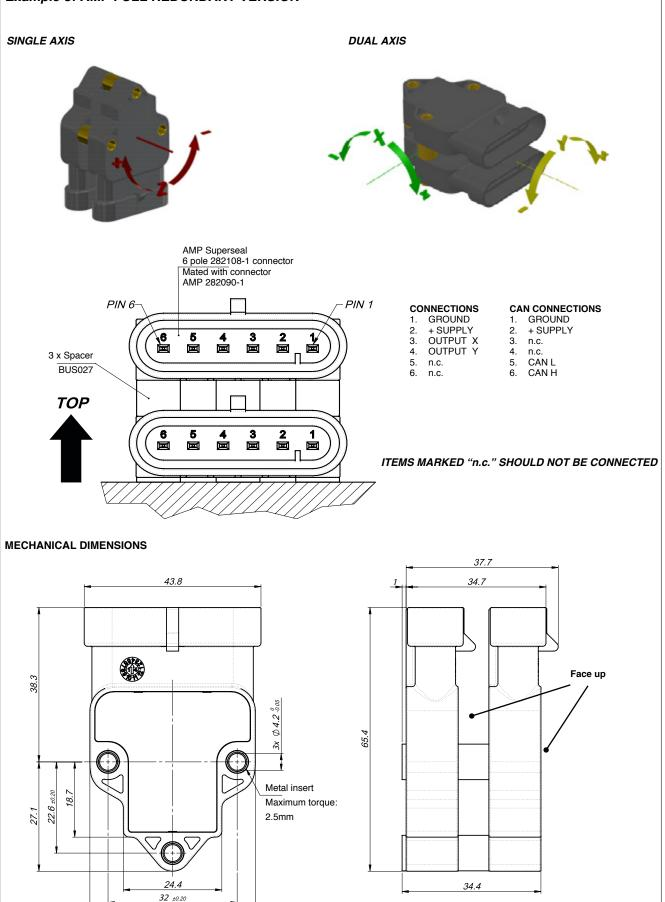
FULL REDUNDANT VERSION

Gefran GIB tilt sensor is designed to be double mounted with specific spacers (BUS027) in order to have a full redundant space-saving version.

Please pay attention how to install the two GIB sensors: please position them both always face up or both face down.

Example of AMP FULL REDUNDANT VERSION

41



AUTOZERO FUNCTION (additional function)

available for analog versions in GIB-XY configuration (dual axis)



To activate the Autozero function make sure that:

- sensor is powered

- fixing surface is free of dust or grease

- sensor is fixed on the horizontal plane with suitable screws



ATTENTION!

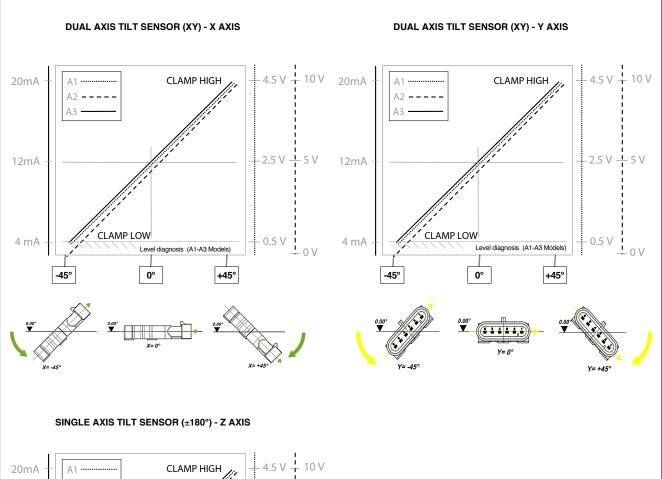
The Autozero function can be defined **within a maximum range of +/- 4.5**° from the original zero position (factory set).

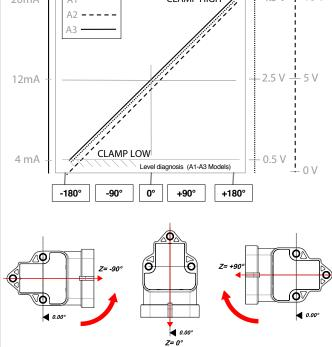
Hold the **magnetic pen** (1) (accessory to order-PKIT312) to the **ZERO POINT OZERO** indicated on the product label (2).

Hold the position for at least 3-5 seconds so that the operation is successful.



FUNCTIONS: SENSOR OUTPUT GRAPH





LOAD CONDITIONS

+0.5Vdc...+4.5 Vdc output with power +10...36Vdc and +0..10Vdc output with power +11..36Vdc: it is recommended a load resistance > 100 K Ω

+0.5Vdc...+4.5 Vdc output with power +5 Vdc: it is recommended a load resistance > 10 K Ω

+4...20 mA output with power < 15Vdc up to 10Vdc: the maximum load resistance is admissible 200Ω

+4...20 mA output with power > 15Vdc up to 36Vdc: the maximum load resistance is admissible 500Ω

ORDERING CODE

GIB - SINGLE/DUAL AXIS ENTRY LEVEL TILT SENSOR (XY/360°)

ELECTRICAL CONNECTIONS

- AMP Superseal 6P connector output Α
- Cable output (specify cable length) F

| AXIS TYPE | |
|----------------------|---|
| Dual axis (XY axis) | 0 |
| Single axis (Z axis) | V |

MEASURING RANGE

measuring range (indicate)

| $\pm 10^{\circ} \pm 15^{\circ} \pm 20^{\circ} \pm 30^{\circ} \pm 45^{\circ} \pm 60^{\circ} \pm 85^{\circ}$ (single axis Z for analogue output-dual axis XY); | ~~~ |
|---|-----|
| (single axis Z for analogue output-dual axis XY); | ~~~ |
| 360° (±180°) for single Z axis only | |

MEASURING RANGE (NOT available) (redundant option NOT available) 000

SUPPLY VOLTAGE

| L | +5Vdc (only for A1 output) |
|---|--|
| н | +10+36Vdc |
| | (see output signal for right supply voltage) |

OUTPUT TYPE

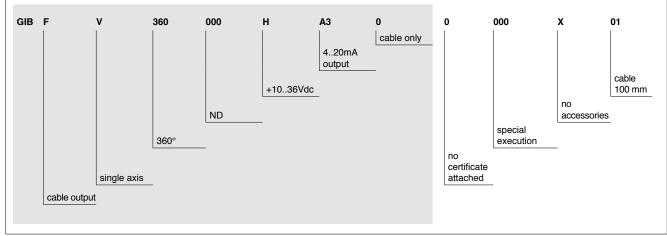
1

| | +0.5+4.5Vdc output |
|----|---|
| A1 | (available with supply L = ratiometric output |
| | and with supply $H = 0.54.5V$ output) |
| A2 | 0+10Vdc output (powered at +11+36Vdc) |
| A3 | 420mA output (powered at +10+36Vdc) |
| C1 | CANopen output (powered at +10+36Vdc) |
| | |

CABLE Cable without connector 0 (always "0" in case of GIB-A version) Cable (100mm) + M12 5 pin male

overprinted connector

EXAMPLE OF DESCRIPTION: GIBFV360000HA30 0000X01



| CERTIFICATE | |
|-------------|--------------------------------|
| 0 | No certificate attached |
| L | Linearity curve to be attached |

ACCESSORIES

| Х | No accessories |
|---|----------------|
| v | Magnetic pen |

- Υ (PKIT312)
- 3x spacers for redundant version Α (BUS027)

| CABLE LENGTH | |
|--------------|--------------------------|
| 01 | cable 100 mm |
| 02 | cable 200 mm |
| 05 | cable 500 mm |
| 10 | cable 1 m |
| 20 | cable 2 m |
| | other lengths on request |

GEFRAN spa reserves the right to make any kind of design or functional modification at any moment without prior notice